

Model 1500/1000SP1z2G3z1

Features:

- 1500 W Pulse, 1.2 1.4 GHz
- 1000 W Pulse, 2.7 3.1 GHz
- Class B design
- Full VSWR tolerant
- CE & RoHS Compliant
- High Efficiency

Applications:

- EMC Test applications
- RADAR
- Science

To view our full amplifier portfolio visit:

www.arworld.us/amplifiers

AR RF/Microwave Instrumentation
160 Schoolhouse Rd
Souderton, PA 18964
215.723.8181
info@arworld.us
www.arworld.us
ISO 9001:2015 Certified
ISO 17025:2017 Accredited

The Model 1500/1000SP1z2G3z1 is a self-contained, dual band forcedair-cooled, broadband solid-state microwave amplifier designed for pulse applications at low duty factors where instantaneous bandwidth and high gain are required. The unit provides a conservative 1000 watts minimum peak RF pulse power at the amplifier output connector. Stated power specifications are at the fundamental frequency.



The Model 1500/1000SP1z2G3z1 is equipped with a Digital Control Panel (DCP) which provides both local and remote control of the amplifier. The DCP uses a color LCD touch screen and a single rotary knob to offer status reporting and control capability. The display provides Forward Power and Reflected Power values plus amplifier status. Special features include a gain control and RF output level protection.

All amplifier control functions and status indications are available remotely in GPIB/IEEE-488 format, RS-232 serial and Ethernet. The bus interface connector is located on the back panel and positive control of local or remote operation is assured by a keylock on the front panel of the amplifier.

Housed in a stylish contemporary cabinet, the amplifier provides readily available pulsed RF power for a variety of applications in Test and Measurement, (including EMC RF pulse susceptibility testing), Industrial and University Research and Development, and Service applications. AR also offers a broad range of amplifiers for CW (Continuous Wave) applications.

The export classification for this equipment is 3A999.d. These commodities, technology or software are controlled for export in accordance with the U.S. Export Administration Regulations. Diversion contrary to U.S. law is prohibited.



Model 1500/1000SP1z2G3z1

- 1500/1000 W
- 1.2 1.4 GHz/2.7 3.1 GHz

| Electrical Specifications | | | | | |
|--|--------|---------|---------|---------|-------------|
| Parameter | Symbol | Minimum | Typical | Maximum | Unit |
| Rated Power Output (1.2 – 1.4 GHz) | PSAT | 1500 | | | W |
| Rated Power Output (2.7 – 3.1 GHz) | PSAT | 1000 | | | W |
| Input for Rated Output | Pin | | | 0 | mW dBm |
| Pulse Droop-50 µs pulse @ rated power | | | | -0.5 | dB |
| Operating Frequency - Low Band | BW | 1.2 | | 1.4 | GHz |
| Operating Frequency - High Band | BW | 2.7 | | 3.1 | GHz |
| Gain (Small Signal) - Low Band | | 61.8 | | | dB |
| Gain (Small Signal) - High Band | | 60 | | | dB |
| Gain Reduction Adjustment (when below compression) | | 20 | | | dB |
| Flatness (@ rated power) | ΔG | | ±1 | ±2 | dB |
| Input Impedance | Z in | | 50 | 2.0:1 | Ohm VSWR |
| Output Impedance | Z out | | 50 | | Ohm |
| Noise Figure | NF | | | ≤8 | dB |
| Harmonic Distortion | H2, H3 | | | ≤-30 | dBc |
| Spurious | | | | ≤-60 | dBc |
| Power Consumption | PD | | | 750 | W |

| Absolute Maximum Rating Exceeding any of the limits listed here may result in permanent damage to the device. | | | | |
|---|------------------------|---------|--------------------|------|
| Parameter | Minimum | Typical | Maximum | Unit |
| RF Drive | | | +13 | dBm |
| RF Load | | 1:1 | 3: 1 @ rated power | VSWR |
| RF Load Reflected Will operate without damage or oscillation when connected to any load impedance. Alarm and protection above 375 W (low band)/250 W (high band) reflected power (i.e., load VSWR > 3:1 @ 1.5 kW (low band)/1 kW (high band); VSWR > 6:1 @ 750 W (low band)/500 W (high band) | | | 25 | % |
| AC Power | 100 | | 264 | VAC |
| AC Power | 50 | | 60 | Hz |
| Ambient Temperature | +5 | +25 | +40 | °C |
| Storage Temperature | -20 | | +50 | °C |
| Altitude | | | 2000 | m |
| Shock/Vibration | Normal Truck Transport | | | |

 $AR\,RF/Microwave\ Instrumentation •\ 160\ School house\ Rd,\ Souderton,\ PA\ 18964 •\ 215-723-8181 •\ info@arworld.us •\ www.arworld.us •\ ISO\ 9001:2015\ Certified •\ ISO\ 17025:2017\ Accredited$



Model 1500/1000SP1z2G3z1

- 1500/1000 W
- 1.2 1.4 GHz/2.7 3.1 GHz

| Mechanical Specifications | | | |
|---|----------------------------------|------|--|
| Parameters | Typical | Unit | |
| Dimensions (With Cabinet) (W x H x D) | 50.3 x 19.8 x 71.4 | cm | |
| | 19.8 x 7.8 x 28.1 | in | |
| Dimensions (No Cabinet) – 4U for 19" Rack | 48.3 x 17.8 x 68.2 | cm | |
| | 19 x 7 x 26.85 | in | |
| Weight (With Cabinet) | 40 | kg | |
| | 87 | lb | |
| Weight (No Cabinet) | 35 | kg | |
| Weight (No Cabinet) | 77 | lb | |
| Cooling | Forced air (self-contained fans) | | |
| Acoustical Noise Measured @ 1 Meter | 67 dBA | | |

| Regulatory Compliance | | | |
|-----------------------|----------------------------------|--|--|
| Туре | Standard | | |
| EMC | EMC Directive 2014/30/UE | | |
| Safety | Low Voltage Directive 2014/35/UE | | |
| RoHS | Directive 2011/65/EU | | |
| Export | 3A999.d | | |

| Connector Interfaces | |
|----------------------|-----------------------|
| Function | Туре |
| RF Input | N, female, front |
| RF Output | N, female, front |
| RF Forward Sample | N, female, rear |
| RF Reverse Sample | N, female, rear |
| Pulse Input | BNC, female, rear |
| IEEE-488 | 24-pin |
| RS-232 | 9 pin subminiature D |
| Ethernet | RJ-45 |
| Interlock | 15-pin subminiature D |
| AC | IEC C20/IEC C19 |

Band selection is done at the input by an internal switch. Each band has its own output connector. An internal electromechanical switch installed in series and two external coaxial cables supplied allow a single output for the two channels. Using this device, the power loss expected in each channel is < 0.5 dB in Band 1 and < 0.7 dB in Band 2.

 $AR\,RF/Microwave\,Instrumentation \bullet 160\,School house\,Rd, Souderton, PA\,18964 \bullet 215-723-8181 \bullet info@arworld.us \bullet www.arworld.us \bullet ISO\,9001:2015\,Certified \bullet ISO\,17025:2017\,Accredited$



Model 1500/1000SP1z2G3z1

- 1500/1000 W
- 1.2 1.4 GHz/2.7 3.1 GHz

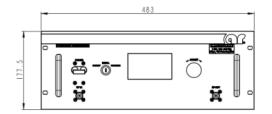
| Pulse Capability | | |
|------------------------|---|--|
| Parameter | Value | |
| Pulse Width | 0.1 – 50 μs | |
| Pulse Rate (PRF) | 50 kHz maximum | |
| Duty Cycle | 6% maximum | |
| RF Rise and Fall | 30 ns maximum (10 - 90 %) | |
| Delay | ≤1 µs from pulse input to RF 90% | |
| Pulse Width Distortion | ±25 ns maximum (difference between Pulse input gate and RF pulse) | |
| Pulse Off Isolation | 60 dB minimum | |
| Pulse Input | +5V nominal / 50 ohms internal termination | |

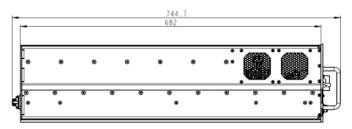
Ordering Options

| Model Number | RF Input | RF Output | |
|----------------------|---|--|--|
| 1500/1000SP1z2G3z1 | N (f), front | N (f), front | |
| 1500/1000SP1z2G3z1M1 | N (f), rear | N (f), rear (power output loss of ≤0.3dB) | |
| 1500/1000SP1z2G3z1M2 | Same as 1500/1000SP1z2G3z1 with enclosure removed for rack mounting | | |
| 1500/1000SP1z2G3z1M3 | Same as 1500/1000SP1z2G3z1M1 with enclosure removed for rack mounting | | |

Contact your AR RF/Microwave Instrumentation Sales Associate for specific model configuration pricing.

Envelope Drawing





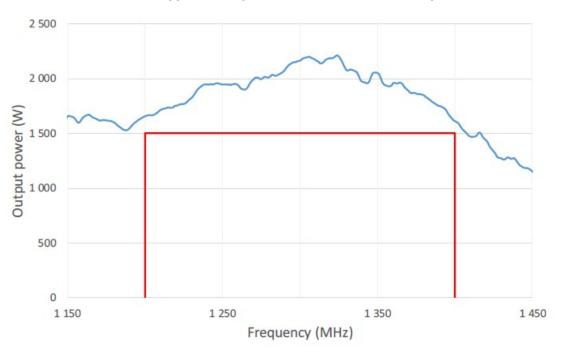
Units=mm; base model 1500/1000SP1z2G3z1 shown

 $AR\,RF/Microwave\ Instrumentation •\ 160\ School house\ Rd,\ Souderton,\ PA\ 18964 •\ 215-723-8181 •\ info@arworld.us •\ www.arworld.us •\ ISO\ 9001:2015\ Certified •\ ISO\ 17025:2017\ Accredited$

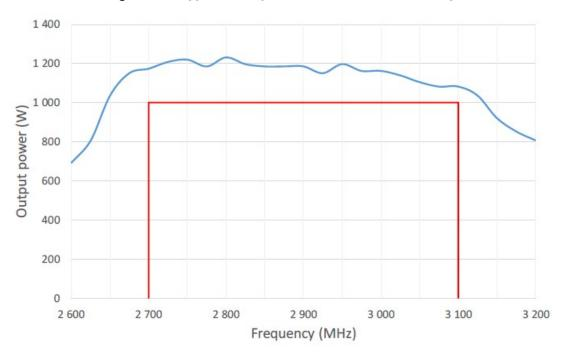


- 1500/1000 W
- 1.2 1.4 GHz/2.7 3.1 GHz

Low Band Typical Output Power (Psat @ 0 dBm input)



High Band Typical Output Power (Psat @ 0 dBm input)



AR RF/Microwave Instrumentation • 160 Schoolhouse Rd, Souderton, PA 18964
To order AR Products, call: 215.723.8181. For an applications engineer, call: 800.933.8181. Direct to Service call: 215.723.0275 or email: service@arworld.us
For Faxing Orders: 866.859.0582 (Orders Only Please) info@arworld.us
Approved for public release by AR RF/Microwave Instrumentation ISO 9001:2015 Certified • ISO 17025:2017 Accredited

Revision 111821

