

# Model 125\$1G6C

Features:

- 125 W CW, 1.0 6.0 GHz
- Class A design
- 100% mismatch tolerant
- Built-in fault monitoring and protection
- Remote control: Ethernet, USB, GPIB, fiber-optic serial, RS-232
- Modular design for easy maintenance and service
- Low acoustical noise

Applications:

- EMC (military, aviation, automotive, commercial)
- Radiated and conducted EMC testing
- General purpose, antenna, and component testing

# To view our full amplifier portfolio visit:

www.arworld.us/amplifiers

AR RF/Microwave Instrumentation 160 Schoolhouse Rd Souderton, PA 18964 215.723.8181 info@arworld.us www.arworld.us ISO 9001:2015 Certified ISO 17025 :2017 Accredited The Model 125S1G6C is a solid-state, Class A design, self-contained, aircooled, broadband power amplifier designed for applications where instantaneous bandwidth, high gain and linearity are required. It will provide a minimum of 125 W across its operating bandwidth of 1.0 - 6.0 GHz. Protection from input overdrive beyond 0 dBm is provided as well as protection from various failure conditions including over-temperature and power supply faults.

A front panel display indicates the operational status and fault conditions. All amplifier control functions, and status indications are available remotely using GPIB/IEEE-488, RS-232, fiber-optic serial, USB, or Ethernet. Interface connectors are located on the back panel. Local and remote operation is managed by a switch on the front panel. This is a multiple purpose amplifier. The low level of spurious signals and linearity make it ideal for use as a driver in testing wireless and communication components and subsystems. By covering such a wide bandwidth, it is suitable for 5G testing applications. Due to the Class A design, it is also suitable for EMC Test applications where continued operation into high VSWR loads including open and short circuits is required.

The export classification for this equipment is 3A001. These commodities, technology or software are controlled for export in accordance with the U.S. Export Administration Regulations. Diversion contrary to U.S. law is prohibited.



• 125 W

• 1.0 - 6.0 GHz

Electrical Specifications					
Parameter	Symb ol	Minimum	Typical	Maximum	Unit
Rated Power Output (1.0 – 6.0 GHz)	PSAT	125	150	>175	W
Input for Rated Output	Pin			1.0	mW
				0	dBm
Power Output @ 3 dB Compression	P3dB	120	125	>135	W
Power Output @ 1 dB Compression	P1dB	100	115	>125	W
Operating Frequency	BW	1.0		6.0	GHz
Gain (Small Signal)		55	58	60	dB
Gain Reduction Adjustment (when below compression)		10	12	15	dB
Flatness	۵G		±1.5	±2.5	dB
	Z in		50		Ohm
Input Impedance			1.5:1	2.0:1	VSW R
Output Impedance	Z out		50		Ohm
3 <sup>rd</sup> Order Intercept	IP3		58		dBm
Noise Figure	NF		10		dB
Harmonic Distortion @ 100 W for entire band except 2 - 3 GHz	H2, H3		-30	-20	dBc
Harmonic Distortion @ 100 W for 2 - 3 GHz	H2, H3		-22	-18	dBc
Spurious			-73		dBc
Power Consumption	PD			1150	W

Parameter	Minimum	Typical	Maximum	Unit
RF Drive		0	+13	dBm
RF Load		1:1	∞	VSWR
<b>RF Load Reflected</b> Will operate without damage or oscillation when connected to any load impedance without the aid of foldback circuitry.			100	%
AC Dower (single phase)	100		240	VAC
AC Power (single phase)	47		63	Hz
Ambient Temperature	+5	+25	+40	°C
Storage Temperature	-20		+50	°C
Altitude			2000	m
Shock/Vibration	Normal Truck Transport			



- 125 W
- 1.0 6.0 GHz

Mechanical Specifications				
Parameters		Unit		
Dimensions (With Cabinet) (W x H x D)	50.3 x 35.5 x 65.3	cm		
	19.8 x 14.0 x 25.7	in		
Dimensions (No Cabinet) – 8U for 19" Rack	48.3 x 35.5 x 65.3	cm		
	19.0 x 14.0 x 25.7	in		
Weight (With Cabinet)	29.5	kg		
	65	lb		
Weight (No Cabinet)	22.7	kg		
	50	dl		
Cooling	Forced air (self-contained fans) Side inlets / rear outlet $\Delta t = +7^{\circ}C$ (typical)			
Acoustical Noise (Measured @ 1 meter from the front)	60 (typical)	dBA		

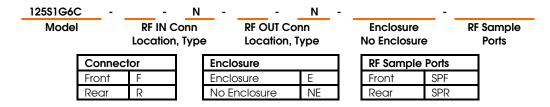
Regulatory Compliance		
Туре	Standard	
EMC	EN 61326-1	
Safety	UL 61010-1	
	CAN/CSA C22.2 #61010-1	
	CENELEC EN 61010-1	
RoHS	Directive 2011/65/EU	
Export	3A001	

Connector interfaces	
Function	Туре
RF input	N female (50 Ω)
RF output	N female (50 Ω)
RF Sample	N female (50 $\Omega$ ) (51 dB typical)
IEEE-488	24-pin female
RS-232	9-pin subminiature D female
RS-232 (fiber optic)	ST
USB 2.0	Туре В
Ethernet	RJ-45
Interlock	15-pin subminiature D female
AC	C14



- 125 W
- 1.0 6.0 GHz

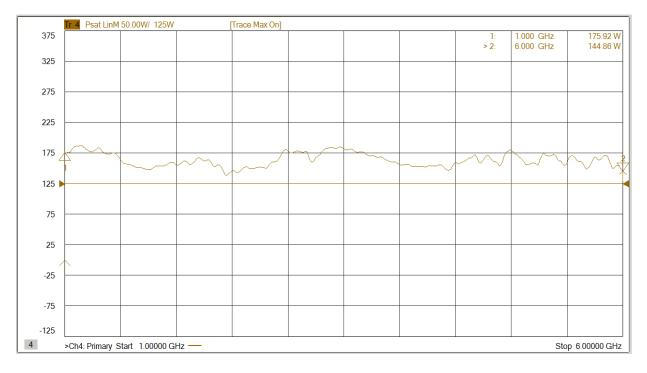
### **Ordering Options**



Contact your AR RF/Microwave Instrumentation Sales Associate for specific model configuration pricing.

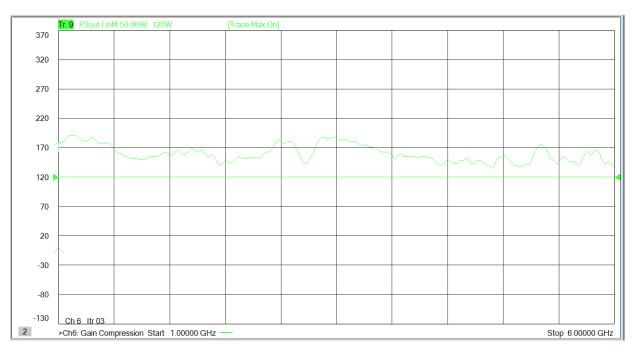


1.0 - 6.0 GHz •



#### **TYPICAL PSAT POWER @ 0 dBm INPUT**

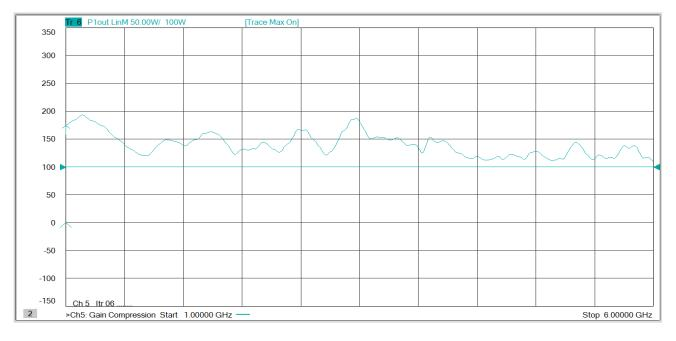
#### **TYPICAL POWER @ P3 dB COMPRESSION**





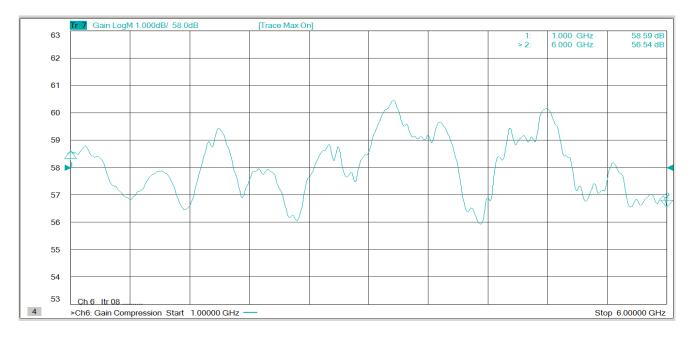
• 125 W

• 1.0 - 6.0 GHz



#### TYPICAL POWER @ P1 dB COMPRESSION

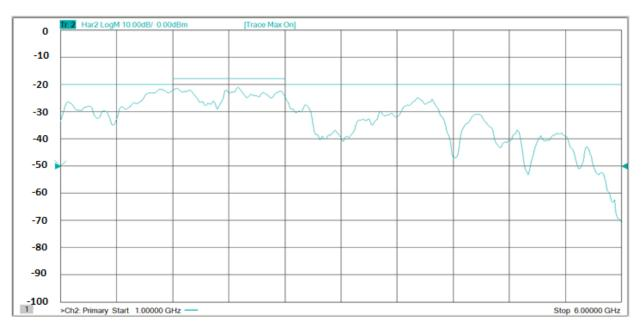
#### TYPICAL SMALL SIGNAL GAIN @ -20 dBm INPUT





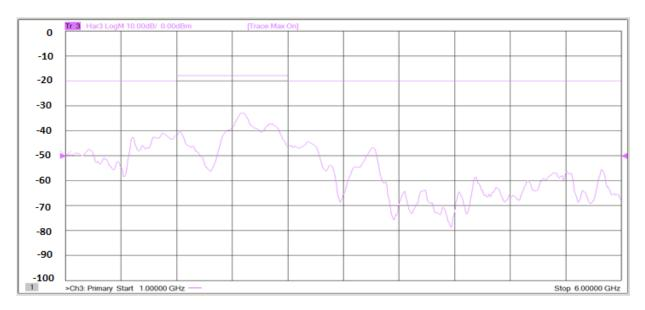
## • 125 W

• 1.0 - 6.0 GHz



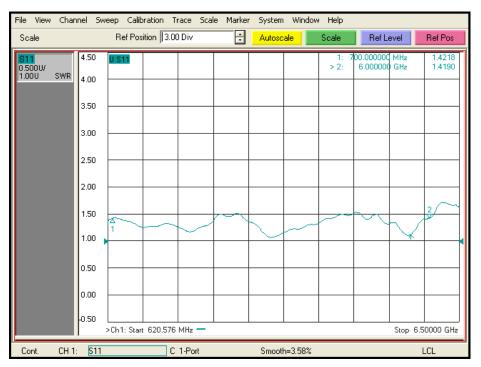
#### TYPICAL 2<sup>nd</sup> HARMONIC @ 100 W OUTPUT

#### TYPICAL 3rd HARMONIC @ 100 W OUTPUT



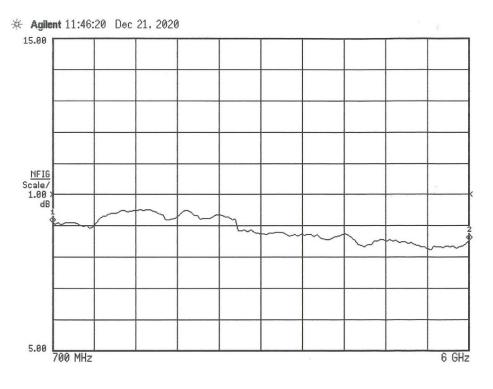


• 1.0 - 6.0 GHz



#### TYPICAL INPUT VSWR

#### **TYPICAL NOISE FIGURE**



AR RF/Microwave Instrumentation • 160 Schoolhouse Rd, Souderton, PA 18964

To order AR Products, call: 215.723.8181. For an applications engineer call: 800.933.8181. Direct to Service call: 215.723.0275 or email: service@arworld.us For Faxing Orders: 866.859.0582 (Orders Only Please) info@arworld.us

Approved for public release by AR RF/Microwave Instrumentation ISO 9001:2015 Certified • ISÓ 17025:2017 accredited

Revision 061022

